Two Studies on VET and Social Inclusion

Will Bartlett, LSE Niccolo Durazzi, LSE Enterprise

Outline

- Two studies ETF 2013 & CoE 2014 (baseline)
- Methodologies surveys and interviews
- CoE survey based on work by Booth and Ainscow on Index for Inclusion
- LSE part of CoE study to measure this index
- Main findings
 - Primary schools more inclusive than secondary schools
 - Inclusiveness diminishes with school size
 - Perceptions of inclusiveness differ between stakeholder groups
- Recommendations and action points

The VET schools in the studies

- ETF study, 2013 27 VET schools in 9 countries
- CoE study, 2014 14 VET schools in 7 countries
- Only 4 schools were included in both studies
 - Durres (AL), Čakovec (HR), Plav (ME), Skopje(MK)

Methodologies

- The ETF study used key-informant interviews and focus groups
 - 84 national level interviews
 - 223 Local level interviews
 - 21 focus groups
- Both studies used questionnaire surveys of Students and Teachers;
 - The CoE study also surveyed Principals, Parents, LAs

Questionnaire surveys

- Student questionnaires
 - ETF study N = 2,830 students, of whom 2,242
 were from Western Balkan countries
 - CoE study N = 4,432 students, of whom 1,951 were in VET schools
- Teacher questionnaires
 - ETF study N = 745 teachers, of whom 575 in
 Western Balkan countries
 - CoE study N = 1,916 of whom 562 were in VET schools

Social Inclusion Index

- The ETF study focused on 3 different stages of social exclusion
 - entry
 - in-school experience
 - exit to the labour market or further education
- The CoE study formalises this in the concept of the "Social Inclusion Index" with 4 "Dimensions"

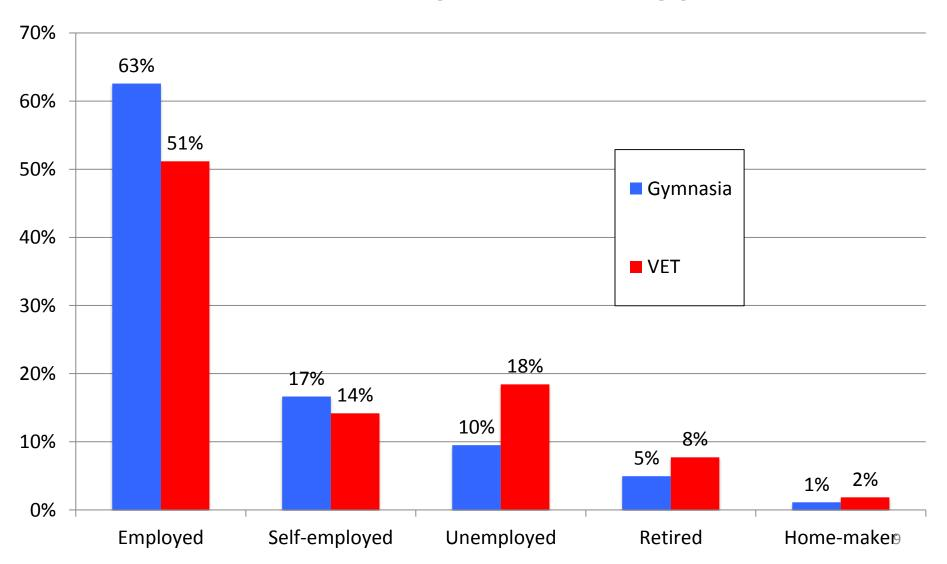
Dimensions of the Index

- A: Inclusive practices for entry to school
- B: Inclusion within the school
- C: Inclusive teaching and practice approaches
- D: Community engagement

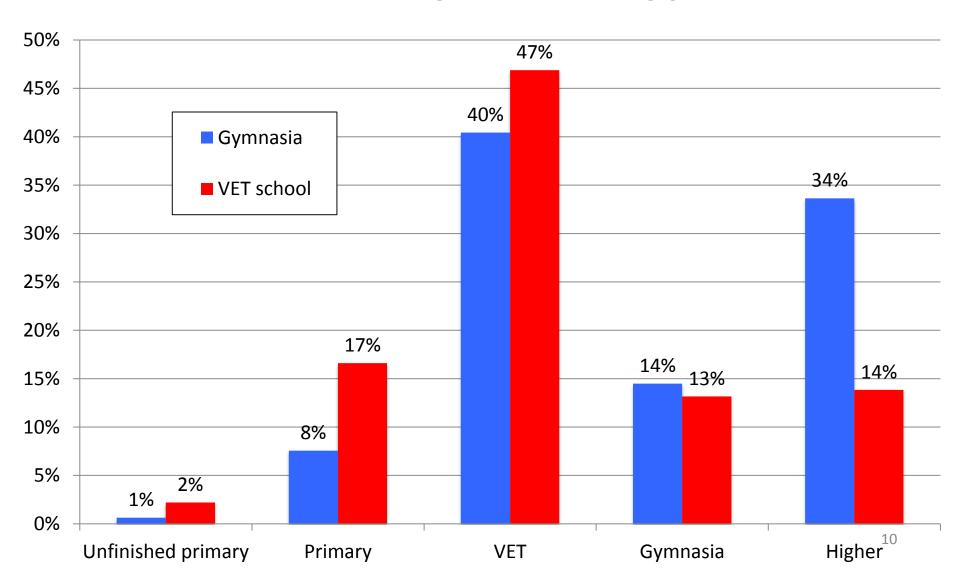
Entry into school

- ETF study strong link of family background on entry into VET school
- CoE study confirms this effect (see next two slides)
 - Evidence that selective school systems reinforce social stratifications
- CoE study Dimension A ("welcoming on entry" and "familiarisation prior to entry"):
 - Primary schools 3.92
 - VET schools3.62
 - Gymnasia 3.52

Father's Employment Status by Secondary School Type



Father's education background by secondary school type



Experience in VET school

- ETF study VET school experience reinforces disadvantage.
- While most students are happy, a large minority reported:
 - Poor quality of buildings
 - Poor quality of equipment
 - Outdated curricula
 - Poor teaching methods

Experience in school

- Student survey revealed problems in the following areas:
 - Teachers welcoming and friendly (22% said not)
 - Bullying at school (one fifth of students)
 - Other students unfriendly (15% of respondents)
- Students become progressively less happy as they progress through school
- Disabled students less happy than others

Exit from school & community engagement

ETF study

- Practical work placements varies across schools and countries
- VET schools generally have weak links with employers and business sector
- One tenth of students say skills learned at school will not help them find a job
- Most graduates expect family and friends to help them find a job (social networks)

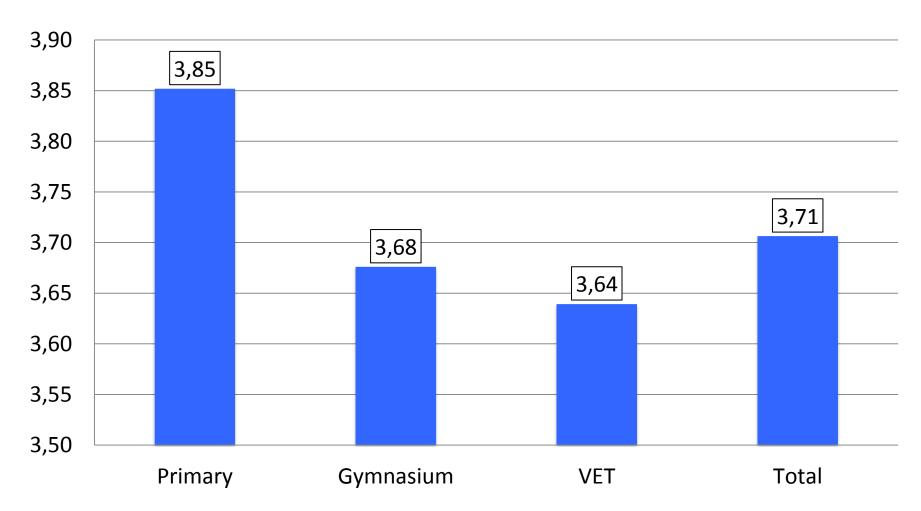
CoE study and school inclusiveness

- In the ETF study, the only measure we have for inclusiveness of VET school is a question about happiness at school, measured on 1-10 scale
 - Problematic issues raised above are closely related to level of happiness at school
- In CoE study, we have a direct measure if inclusion – Index for inclusion
 - Dimensions B and C measure inclusiveness within the school
 - Dimension D measures community engagement

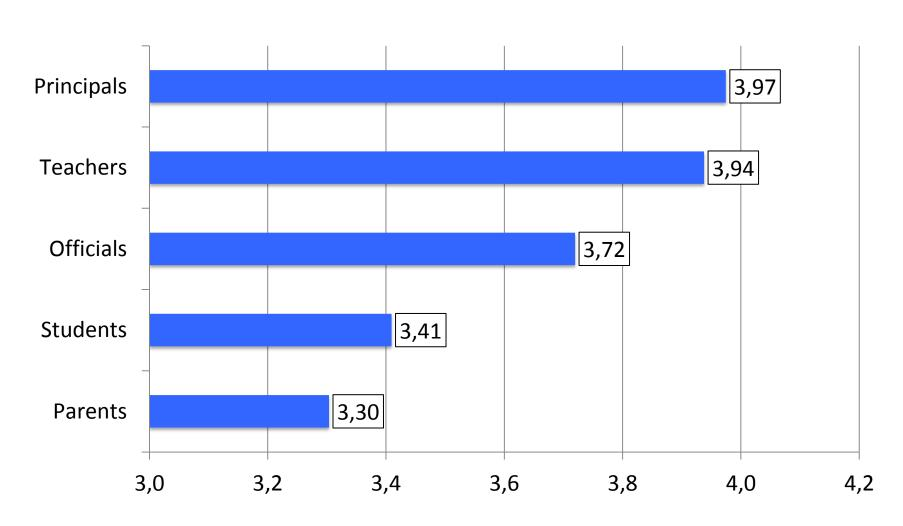
Dimension scores

Dimension A	3.91
Dimension B	3.55
Dimension C	4.10
Dimension D	3.48
INDEX	3.76

Index by school type



Index for Inclusion by stakeholder type



Some findings about Dimensions

- Dimension A: greatest differences in question about "familiarisation": students scored 2.64;
 Principals 3.85
- Dimension C: two questions elicited different responses from teachers and principals:
 - "Students able to provide feedback": Teachers scored this higher than principals
 - "Inclusive practices are important": Principals scored this higher than Teachers

Low Scores on Dimension B

Feels that teachers treat students equally	2.72
Participates in activities outside school	2.76
Feels involved in formulating rules	2.87
Feels that classroom rules are fair	3.26
Are teachers fair when they assess your work?	3.26
Whether school includes all students	3.45

Dimension D: Community engagement

- Parents gave lower scores than other stakeholders (Teachers, Principals, LA officials)
 - "Are parents involved in school activities?":
 Parents' gave very low score (2.88)
 - "The school treats all families in neighbourhood equally", parents score lower than teachers
 - "Good relationship between school and parents":
 all stakeholders gave relatively high score (3.9)

Further analysis

- PCA analysis revealed two essential components of inclusiveness in schools:
 - The first main factor relates to inclusive teaching practice both within the school and in relation to entry and community engagement
 - The second main factor relates to the school atmosphere within the school
- Primary schools more likely than others to have good school atmosphere and inclusive teaching practices
- School atmosphere better in smaller schools

Conclusions and recommendations

- ETF study came up with numerous recommendations, for example:
 - Review selectivity of system
 - Improve quality of buildings and equipment
 - Update curricula
 - Improve teachers' skills for inclusive practice
 - Strengthen links with business sector
 - Include parents in school activities and governance
 - Promote extra-curricular activities
 - Provide more formal career guidance

Conclusions of CoE study

- CoE study has provided a baseline measure of the Index for Inclusion
- It has found that pupils, students and parents have a lower perception of school inclusiveness than teachers, principals and local government officials
 - Future policy initiatives should pay more attention to views of students and parents
- Particularly low scores were given by students and parents to issues of
 - "familiarisation",
 - "parental involvement",
 - "equal treatment"
 - "activities outside school"